AMERICAN FYRE DESIGNS outdoor Products collection

















AMERICAN FYRE DESIGNS outdoor Products Collection

Homeowners all over the country have come to realize the allure of fire in their backyards. Fire brings warmth, glow and serenity, encouraging us to relax and unwind. An American Fyre Designs™ exterior fire feature will anchor your outdoor living space and turn your patio into an outdoor sanctuary inviting conversation that flows well into the night − even when there is chill in the air.

From Fireplaces perfect for cuddling up under the stars, to Firetables ideal for entertaining, to Firefalls that combine the charm of fire with running water, each product is expertly crafted from innovative glass fiber reinforced concrete (GFRC). GFRC derives its strength from a dosage of alkali-resistant glass fiber and acrylic polymer that results in durable concrete to withstand the outdoor elements. Modularly constructed as easy-to-assemble components, American Fyre Designs™ products fit easily into most backyards, making installation fast and simple.

American Fyre Designs[™] products are available in a variety of styles, colors and textures to complement any décor. Warm your outdoor living area with American Fyre Designs[™].



reate an enticing outdoor setting with the American Fyre Designs™ Outdoor >Fireplaces. Expertly handcrafted from innovative glass fiber reinforced concrete (GFRC), a variety of styles, finishes and options are available to find the right

The Grand Series Fireplaces incorporate wall extension panels to create a more impressive design while keeping the same style and look of the fireplace. Wall extension panels expand upon the body of the Fireplace to create many new decorating opportunities while also providing a beautiful separation to the world behind the fireplace.

Most fireplaces are available in vent-<u>free</u> versions which permit you to locate your fireplace in a lanai or other covered outdoor area.

Feature Highlights

- Modularly constructed as easy-toassemble components
- Exterior may be recessed to accommodate field cladding in tile, stone or other veneer
- Most fireplaces available as Vented or Vent-Free
- All Vent-Free fireplaces are blocked at the top and throat of the firebox
- All Fireplaces include herringbone firebox liners

<u>Fireplaces</u>



Grand Phoenix

Model shown: 818-05-N-SD-xxC* Finish shown: SD. Sedona

Dimensions: 113"w x 36"d x 87"h



Grand Cordova

Model shown: 882-35-N-CB-xxC* Finish shown: CB. Café Blanco Dimensions: 110"w x 41"d x 95"h



Grand Mariposa

Model shown: 868-05-N-SD-xxC* Finish shown: SD. Sedona

Dimensions: 113"w x 36"d x 67"h



Grand Petite Cordova

Model shown: 865-10-N-SM-xxC*

Finish shown: SM. Smoke

Dimensions: 127"w x 36"d x 84"h



* Vented models shown. See local dealer for information on Vent-Free Fireplaces.

See pages 35 & 37 for available media, page 41 for accessories and page 43 for finish options.



Cordova

Model shown: 022-20-N-CB-xxC* Finish shown: CB, Café Blanco Dimensions: 76 w x 41"d x 95"h



Petite Cordova

Model shown: 025-01-N-CB-xxC* Finish shown: CB, Café Blanco Dimensions: 65"w x 36"d x 84"h



Reduced Cordova

Model shown: 023-20-N-CB-xxC* Finish shown: CB, Café Blanco Dimensions: 76"w x 41"d x 82"h



Mariposa

Model shown: 073-01-N-CB-xxC* Finish shown: CB, Café Blanco Dimensions: 65"w x 36"d x 67"h



Phoenix

Model shown: 017-01-N-SM-xxC* Finish shown: SM, Smoke

Dimensions: 65"w x 36"d x 87"h

Phoenix w/back venting

Model shown: 015-01-N-SD-xxC*

Finish shown: SD, Sedona

Dimensions: 65"w x 36"d x 57"h





* Vented models shown. See local dealer for information on Vent-Free Fireplaces.



Chica

Model shown: 010-11-N-SM-xxC Finish shown: SM, Smoke

Dimensions: 47"w x 30"d x 67"h (For Natural Gas only)



Model shown: 040-11-A-WC-RBC*

Finish shown: WC, White Concrete Only! Dimensions: 67"w x 37"d x 96"h



Manhattan**

Model shown: 082-SB-N-SM-LBxC

Finish shown: SM, Smoke

Shelf shown: SB, Smooth Black Dimensions: 59"w x 32"d x 42"h

BTU ratings: 45,000 (NG) / 40,000 (LP) Propane model is equipped with an access door to house a 5 gallon Propane tank inside the unit (not included).



Contractor's Model w/moulding

Model shown: 045-11-A-WC-RBC*

Finish shown: WC, White Concrete Only! Dimensions: 67"w x 37"d x 91"h





* Vented models shown. See local dealer for information on Vent-Free Fireplaces.



Milan See-Thru**

Model shown: 213-TA-N-BA-F8xC Finish shown: BA, Black Lava Dimensions: 72"w x 16"d x 60"h BTU ratings: 90,000 (NG) / 80,000 (LP)

Milan Fireplace Features a 48" S.S. linear burner with our New 110V All Weather Electronic Ignition System (AWEIS).

The Contractor's Model comes with an unfinished surface to customize the exterior in your choice of surface veneer.



Contractor's Model Fireplace with stone veneer

^{**}Not available with recessed hearth. Choose Natural Gas or Propane.



The Firefalls feature cascading water down the backdrop, dancing flames in the front, and a strip of LED lights set into the inner arch to spotlight the water. Available in both a large and a small size; the large features an arched upper mantle and recessed side panels while the small has a flat top. This piece is handcrafted from glass fiber reinforced concrete (GFRC) and comes in a variety of different colors and textures.



Glass Wind Guards included with Large Firefalls



Feature Highlights

- Handcrafted from innovative Glass. Fiber Reinforced Concrete (GFRC)
- Cascading water feature
- Multi-color LED lights
- Artisan Glass Small Pebbles option
- Glass Wind Guard included with Large Firefalls
- Access door to accommodate a 5 gal. Propane tank inside the unit (Large Firefalls only)
- Available for Natural Gas or Propane



Large Firefall

Model shown: 693-CB-12-V5xC Finish shown: CB. Café Blanco Dimensions: 65"w x 27¾"d x 73"h BTU ratings: 35,000 (NG) / 30,000 (LP)

Accepts a 5 gal. Propane tank inside the unit (not included).



Large Firefall w/Artisan Glass

Model shown: 694-CB-52-V5xC Finish shown: CB, Café Blanco

Artisan Glass: 52, Earth Tone Small Pebbles Dimensions: 65"w x 27¾"d x 73"h BTU ratings: 35,000 (NG) / 30,000 (LP) Accepts a 5 gal. Propane tank inside the unit (not included).



Small Firefall

Model shown: 698-SD-12-V5xC Finish shown: SD, Sedona

Dimensions: 47½"w x 25¾"d x 51½"h BTU ratings: 35,000 (NG) / 30,000 (LP)



ur Chat Height Firetables create the perfect ambiance for enjoying an outdoor meal or cocktail while also keeping you warm from the evening chill.

Select models are also available with an optional granite insert top. Fuel options include Natural Gas or self-contained Propane tank (most include a removable inside). Handcrafted from glass fiber reinforced concrete (GFRC).



New All Weather Electronic Ignition System (AWEIS) includes Hot Surface Ignition, on/off remote control and was developed to operate in harsh weather conditions. This is the most reliable ignition system in the industry. (Available on Cosmopolitan & Contempo Firetables)



Firetables

Feature Highlights

- Handcrafted from innovative Glass Fiber Reinforced Concrete (GFRC)
- Stainless steel burners
- Optional 110V All Weather Electronic Ignition System (AWEIS) with remote (Cosmopolitan & Contempo models)
- Optional table top with Tropical Brown Granite Inserts (Amphora, Inverted, and Octagon Firetables only)
- Access door to accommodate a 5 gal. Propane tank inside the unit (excluding Contempo, Milan & Versailles Firetables)
- Adjustable flame height for comfortable dining
- Available for Natural Gas or Propane



Inverted Firetable

Model shown: 630-CB-21-V2xC

BTU ratings: 60,000 (NG) / 50,000 (LP)

Finish shown: CB, Café Blanco (w/granite inserts)

Dimensions: 48" diameter x 24"h

Accepts a 5 gal. Propane tank inside the unit (not included).



Amphora Firetable

Model shown: 610-SM-11-V2xC

BTU ratings: 60,000 (NG) / 50,000 (LP)

Finish shown: SM, Smoke

Dimensions: 48" diameter x 24"h

Accepts a 5 gal. Propane tank inside the unit (not included).



Octagon Firetable

Model shown: 626-CB-11-V2xC

BTU ratings: 60,000 (NG) / 50,000 (LP)

Finish shown: CB, Café Blanco Dimensions: 54" diameter x 24"h

Accepts a 5 gal. Propane tank inside the unit (not included).



Cosmopolitan Round Firetable

Model shown: 645-BA-11-V2xC

BTU ratings: 60,000 (NG) / 50,000 (LP)

Finish shown: BA, Black Lava

Dimensions: 48" diameter x 24"h Model w/AWEIS: 645-xx-11-F2xC†

uei w/Avveis. 045-xx-11-r2xC

BTU ratings: 90,000 (NG) / 80,000 (LP)

Accepts a 5 gal. Propane tank inside the unit (not included).



Cosmopolitan Square Firetable

Model shown: 640-SM-11-V2xC

BTU ratings: 60,000 (NG) / 50,000 (LP)

Finish shown: SM, Smoke

Dimensions: 36"w x 36"d x 24"h

Model w/AWEIS: 640-xx-11-F2xC[†]

BTU ratings: 90,000 (NG) / 80,000 (LP)

Accepts a 5 gal. Propane tank inside the unit (not included).



Cosmopolitan Rectangle Firetable

Model shown: 635-SM-11-V4xC

BTU ratings: 60,000 (NG) / 50,000 (LP)

Finish shown: SM, Smoke

Dimensions: 54"w x 36"d x 24"h

Model w/AWEIS: 635-xx-11-F4xC[†]

BTU ratings: 90,000 (NG) / 80,000 (LP)

Accepts a 5 gal. Propane tank inside the unit (not included).



Contempo Round Firetable*

Model shown: 782-SM-11-V2xC

BTU ratings: 60,000 (NG) / 50,000 (LP)

Finish shown: SM, Smoke

Dimensions: 47" diameter x 15½"h

Model w/AWEIS: 782-xx-11-F2xC[†]

BTU ratings: 90,000 (NG) / 80,000 (LP)



Contempo Square Firetable*

Model shown: 784-SM-11-V2xC

BTU ratings: 60,000 (NG) / 50,000 (LP)

Finish shown: SM, Smoke

Dimensions: 44"w x 44"d x 15%"h

Model w/AWEIS: 784-xx-11-F2xC[†]

BTU ratings: 90.000 (NG) / 80.000 (LP)



Contempo Rectangle Firetable*

Model shown: 783-SM-11-V4xC

BTU ratings: 60,000 (NG) / 50,000 (LP)

Finish shown: SM, Smoke

Dimensions: 52"w x 36"d x 15%"h

Model w/AWEIS: 783-xx-11-F4xC *

BTU ratings: 90.000 (NG) / 80.000 (LP)

[†]Cosmo & Contempo firetables with All Weather Electronic Ignition System (AWEIS) include a Glass Wind Guard.

^{*} Cannot accommodate a Propane tank inside the unit, see page 42 for tank housing options.



Lotus Firetable*

Model shown: 653-CB-13-V2xC

BTU ratings: 60,000 (NG) / 50,000 (LP) Finish shown: CB, Café Blanco (w/Polished Top)

Dimensions: 48" diameter x 20"h



Fiesta Firetable

Model shown: 770-SD-11-V2xC

BTU ratings: 60,000 (NG) / 50,000 (LP)

Finish shown: SD, Sedona

Dimensions: 54" diameter x 25"h

Accepts a 5 gal. Propane tank inside the unit (not included). Fiesta Firetables include nylon cover for Propane tank.



Milan Linear Firetable*

Tall Model shown: 215-BA-11-F8xC Finish shown: BA. Black Lava Dimensions: **72"w x 16"d x 32"h**

> Low Model: 216-xx-11-F8xC Dimensions: **72"w x 16"d x 16"h**

BTU ratings: 120,000 (NG) / 110,000 (LP) Milan Linear Firetables feature a 48" S.S. linear burner with our New 110V All Weather Electronic Ignition System (AWEIS).



Rectangular Firetable

Model shown: 650-SD-11-V4xC

BTU ratings: 60,000 (NG) / 50,000 (LP)

Finish shown: SD, Sedona

Dimensions: 48"w x 27"d x 23"h

Accepts a 5 gal. Propane tank inside the unit (not included).



Voro Firetable

Model shown: 725-BA-11-V2xC

BTU ratings: 60,000 (NG) / 50,000 (LP)

Finish shown: BA, Black Lava Dimensions: 36"w x 36"d x 24"h

Accepts a 5 gal. Propane tank inside the unit (not included).



Versailles Firetable*

Model shown: 744-SM-11-V6xC

BTU ratings: 65,000 (NG) / 60,000 (LP)

Finish shown: SM, Smoke

Dimensions: 54" diameter x 16"h

Model w/AWEIS: 744-xx-11-F6xC BTU ratings: 140,000 (NG & LP)

*Cannot accommodate a Propane tank inside the unit, see page 42 for tank housing options.

See pages 35 & 37 for available media, pages 38, 39, 40 & 42 for accessories and page 43 for finish options.

Dining & Bar Firetables





Elliptical Dining Firetable

Model shown: 651-CB-13-V4xC

BTU ratings: 60,000 (NG) / 50,000 (LP)

Finish shown: CB, Café Blanco (w/polished top)

Dimensions: 82"w x 58"d x 30"h

Accepts a 5 gal. Propane tank inside the unit (not included).



Inverted Dining Firetable

Model shown: 676-CB-21-V2xC

BTU ratings: 60,000 (NG) / 50,000 (LP)

Finish shown: CB, Café Blanco (w/granite inserts)

Dimensions: 60" diameter x 29"h

Accepts a 5 gal. Propane tank inside the unit (not included).



Lotus Dining Firetable

Model shown: 652-BA-13-V2xC

BTU ratings: 60,000 (NG) / 50,000 (LP) Finish shown: BA, Black Lava (w/polished top)

Dimensions: 48" diameter x 29"h

Accepts a 5 gal. Propane tank inside the unit (not included).



Cosmopolitan Square Din. Firetable

Model shown: 642-SM-11-V6xC

BTU ratings: 65,000 (NG) / 60,000 (LP)

Finish shown: SM, Smoke

Dimensions: 60"w x 60"d x 29"h

Model w/AWEIS: 642-xx-11-F6xC

BTU ratings: 110,000 (NG & LP)

Model with AWEIS includes a Glass Wind Guard. Accepts a 5 gal. Propane tank inside the unit (not included).



Fiesta Dining Firetable

Model shown: 775-SD-11-V2xC

BTU ratings: 60,000 (NG) / 50,000 (LP)

Finish shown: SD, Sedona

Dimensions: 54" diameter x 28"h

Fiesta Firetables include nylon cover for Propane tank. Accepts a 5 gal. Propane tank inside the unit (not included).



Lotus Bar Firetable

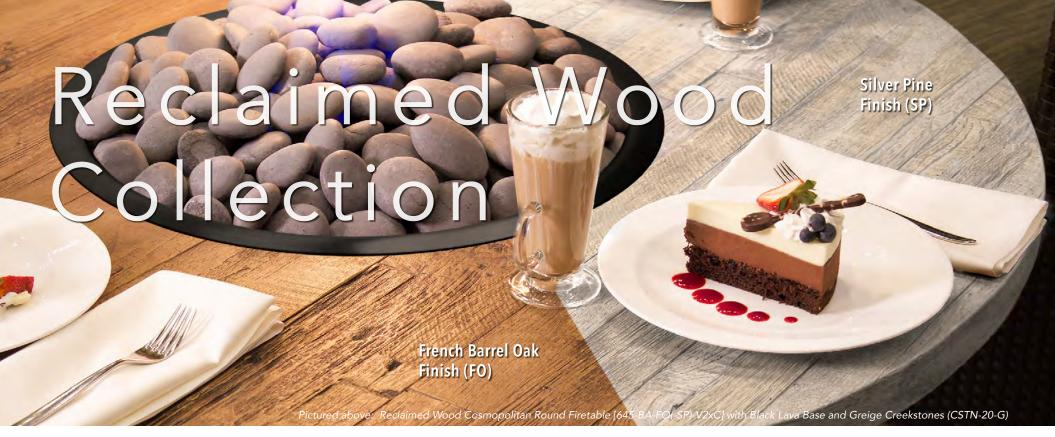
Model shown: 655-CB-13-V2xC

BTU ratings: 60,000 (NG) / 50,000 (LP)

Finish shown: CB, Café Blanco (w/polished top)

Dimensions: 48" diameter x 42"h

Accepts a 5 gal. Propane tank inside the unit (not included).





Reclaimed Wood Contempo Square*

Model shown: 784-BA-FO-V2xC

BTU ratings: 60,000 (NG) / 50,000 (LP) Table top shown: FO, French Barrel Oak Dimensions: 44"w x 44"d x 15%"h

Model w/AWEIS: 784-BA-xx-F2xC[†]

BTU ratings: 90,000 (NG) / 80,000 (LP)



Reclaimed Wood Contempo Rectangle*

Model shown: 783-BA-SP-V4xC

BTU ratings: 60,000 (NG) / 50,000 (LP)

Table top shown: **SP, Silver Pine**

Dimensions: 52"w x 36"d x 15½"h

Model w/AWEIS: 783-BA-xx-F4xC[†]

BTU ratings: 90,000 (NG) / 80,000 (LP)



Reclaimed Wood Contempo Round*

Model shown: 782-BA-FO-V2xC

BTU ratings: 60,000 (NG) / 50,000 (LP) Table top shown: FO, French Barrel Oak Dimensions: 47" diameter x 15½"h

Model w/AWEIS: 782-BA-xx-F2xC[†]

BTU ratings: 90,000 (NG) / 80,000 (LP)

[†]Firetables with All Weather Electronic Ignition System (AWEIS) include a Glass Wind Guard.

^{*} Cannot accommodate a Propane tank inside the unit, see page 42 for matching tank housing options.

¬ ¬he Reclaimed Wood Collection features two table-top styles, a rustic French Barrel Oak finish (FO) and a weathered Silver Pine finish (SP), with two contemporary base options, the Cosmopolitan tapered style and the low profile Contempo style. Both options feature the Black Lava finish and black burner pans providing a uniquely rustic look to any decor.

These Firetables create the perfect ambiance for enjoying an outdoor meal or cocktail while also keeping you warm from the evening chill. Fuel options include Natural Gas or Propane (Cosmo bases have a removable door to house a 5 gallon propane tank inside), for Contempo style firetables with Propane, a matching Tank/ End Table is available (see pg. 42).

Feature Highlights

- "Reclaimed Wood" style table top
- Handcrafted from innovative Glass Fiber Reinforced Concrete (GFRC)
- Stainless steel burner with black burner pan
- Optional 110V All Weather Electronic Ignition System (AWEIS) with remote
- Access door to accommodate a 5 gal. Propane tank (Cosmopolitan models)
- Available for Natural Gas or Propane



Reclaimed Wood Collection



Reclaimed Wood Cosmo Square

Model shown: 640-BA-SP-V2xC BTU ratings: 60,000 (NG) / 50,000 (LP)

Table top shown: SP, Silver Pine Dimensions: 36"w x 36"d x 24"h

Model w/AWEIS: 640-BA-xx-F2xC[†] BTU ratings: 90,000 (NG) / 80,000 (LP)

Accepts a 5 gal. Propane tank inside the unit (not included).



Reclaimed Wood Cosmo Rectangle

Model shown: 635-BA-FO-V4xC

BTU ratings: 60,000 (NG) / 50,000 (LP) Table top shown: **FO, French Barrel Oak**

Dimensions: 54"w x 36"d x 24"h Model w/AWEIS: 635-BA-xx-F4xC[†]

BTU ratings: 90,000 (NG) / 80,000 (LP)

Accepts a 5 gal. Propane tank inside the unit (not included).



Reclaimed Wood Cosmo Sq. Dining

Model shown: 642-BA-FO-V6xC

BTU ratings: 65.000 (NG) / 60.000 (LP) Table top shown: FO, French Barrel Oak Dimensions: 60"w x 60"d x 29"h

Model w/AWEIS: 642-BA-xx-F6xC[†] BTU ratings: 110,000 (NG & LP)

Accepts a 5 gal. Propane tank inside the unit (not included).



Reclaimed Wood Cosmo Round

Model shown: 645-BA-SP-V2xC

BTU ratings: 60,000 (NG) / 50,000 (LP)

Table top shown: SP, Silver Pine

Dimensions: 48" diameter x 24"h

Model w/AWEIS: 645-BA-xx-F2xC[†]

BTU ratings: 90,000 (NG) / 80,000 (LP)

Accepts a 5 gal. Propane tank inside the unit (not included).



merican Fyre Designs[™] Fire Bowls are the hottest trend right now because and versatility of uses. With a variety of different styles and sizes, these Fire Bowls are easily incorporated into any style or size of outdoor space. The Fire Bowls have a riser at the bottom to elevate them slightly off the ground. Handcrafted from glass fiber reinforced concrete (GFRC), the Fire Bowls come in a variety of different colors and textures. Choose Natural Gas or Propane.

Feature Highlights

- Contemporary design
- Handcrafted from innovative Glass Fiber Reinforced Concrete (GFRC)
- 16" stainless steel burner
- Optional 110V All Weather Electronic Ignition System (AWEIS) with remote
- Available for Natural Gas or Propane
- 48" Fire Bowl includes a removable door to house a 5 gal. Propane tank (see pg. 42 for tank housing options for 32" & 36" Fire Bowls)





New All Weather Electronic Ignition System (AWEIS) includes Hot Surface Ignition, on/ off remote control and was developed to operate in harsh weather conditions. This is the most reliable ignition system in the industry with a maximum gas output of 140,000 BTU's per hour.



36" Fire Bowl

Model shown: 732-SD-11-V6xC

BTU ratings: 65,000 (NG) / 60,000 (LP)

Finish shown: SD, Sedona

Dimensions: 36" diameter x 16"h

Model w/AWEIS: 732-xx-11-F6xC BTU ratings: 140,000 (NG & LP)



48" Fire Bowl

Model shown: 731-CB-11-F6xC (with AWEIS)

BTU ratings: 140,000 (NG & LP) Finish shown: CB, Café Blanco Key Valve Model: 731-xx-11-V6xC

> BTU ratings: 65,000 (NG) / 60,000 (LP) Dimensions: 48" diameter x 22"h

Accepts a 5 gal. Propane tank inside the unit (not included).



32" Fire Bowl

Model shown: 733-SM-11-V6xC

BTU ratings: 65,000 (NG) / 60,000 (LP)

Finish shown: SM, Smoke

Dimensions: 32" diameter x 16"h

Model w/AWEIS: 733-xx-11-F6xC BTU ratings: 140,000 (NG & LP)



Persailles Fire Bowls feature a low wide opening to accommodate more and varied fire media. Handcrafted from glass fiber reinforced concrete (GFRC), the Versailles Fire Bowls come in a variety of different colors and textures. Fuel options include Natural Gas or Propane.

Three sizes are also available with a water spout to combine running water with dancing flames (plumbing must be locally supplied). Compatible with the Pedestals (see page 25) allowing for additional decorating options.

Feature Highlights

- Handcrafted from innovative Glass Fiber Reinforced Concrete (GFRC)
- Low profile design with ball feet
- 16" stainless steel burner (32", 40" & 48" Models)
- Available with water spout (32", 40" & 48" Models)
- Optional 110V All Weather Electronic Ignition System (AWEIS) (40" & 48" Models)
- Available for Natural Gas or Propane
- Compatible with Pedestals (see pg. 25) and Tank End Tables (see pg. 42)





48" Versailles Fire Bowl

Model shown: 741-SD-11-V6xC Model w/Water Spout: 741-xx-80-V6xC

BTU ratings: 65,000 (NG) / 60,000 (LP)

Finish shown: SD, Sedona

Dimensions: 48" diameter x 15"h

Model w/AWEIS: 741-xx-11-F6xC BTU ratings: 140,000 (NG & LP)



40" Versailles Fire Bowl

Model shown: 742-SM-11-V6xC Model w/Water Spout: 742-xx-80-V6xC

BTU ratings: 65,000 (NG) / 60,000 (LP)

Finish shown: SM, Smoke

Dimensions: 40" diameter x 14"h

Model w/AWEIS: 742-xx-11-F6xC BTU ratings: 140,000 (NG & LP)



New All Weather Electronic Ignition System (AWEIS) includes Hot Surface Ignition, on/ off remote control and was developed to operate in harsh weather conditions. This is the most reliable ignition system in the industry with a maximum gas output of 140,000 BTU's per hour.



32" Versailles Fire Bowl

Model shown: 743-CB-11-V6xC Model w/Water Spout: 743-xx-80-V6xC

BTU ratings: 65,000 (NG) / 60,000 (LP)

Finish shown: CB, Café Blanco Dimensions: 32" diameter x 11%"h

Also available, not shown:

24" Versailles Fire Bowl

Model: 745-xx-11-V2xC

BTU ratings: 60,000 (NG) / 50,000 (LP) Dimensions: 24" diameter x 9½"h

Marseille Fire Bowls 48" Marseille Fire Bowl with Water Spout (751-BA-80-V6xC Lava Finish & 54" Pedestal (8654-SD-C) in Sedona Finish Pictured above: 40" Marseille Fire Bowl (752-CB-11-V6xC) in Café Blanco Finish with Lava Coals (LFC-10)

☐ ☐ he Marseille Fire Bowl offers a simple interpretation of the Fire Bowl concept, with a reduced profile and wider opening to accommodate a larger amount of fire media. Handcrafted from glass fiber reinforced concrete (GFRC), the Marseille Fire Bowls come in a variety of different colors and textures. Fuel options include Natural Gas or Propane.

Three sizes are also available with a water spout to combine running water with dancing flames (plumbing must be locally supplied). Compatible with the Pedestals (see page 25) allowing for additional decorating options.

Feature Highlights

- Handcrafted from innovative Glass Fiber Reinforced Concrete (GFRC)
- Low profile, modern design
- 16" stainless steel burner (32", 40" & 48" Models)
- Available with water spout (32", 40" & 48" Models)
- Optional 110V All Weather Electronic Ignition System (AWEIS) (40" & 48" Models)
- Available for Natural Gas or Propane
- Compatible with Pedestals (see pg. 25) and Tank End Tables (see pg. 42)



Marseille Fire Bowls



48" Marseille Fire Bowl

Model shown: 751-CB-11-V6xC Model w/Water Spout: 751-xx-80-V6xC

BTU ratings: 65,000 (NG) / 60,000 (LP)

Finish shown: CB, Café Blanco Dimensions: 48" diameter x 10½"h

Model w/AWEIS: 751-xx-11-F6xC

BTU ratings: 140,000 (NG & LP)



40" Marseille Fire Bowl

Model shown: 752-SD-11-V6xC Model w/Water Spout: 752-xx-80-V6xC

BTU ratings: 65,000 (NG) / 60,000 (LP)

Finish shown: SD, Sedona

Dimensions: 40" diameter x 11"h

Model w/AWEIS: 752-xx-11-F6xC BTU ratings: 140,000 (NG & LP)



New All Weather Electronic Ignition System (AWEIS) includes Hot Surface Ignition, on/ off remote control and was developed to operate in harsh weather conditions. This is the most reliable ignition system in the industry with a maximum gas output of 140,000 BTU's per hour.



32" Marseille Fire Bowl

Model shown: 753-SM-11-V6xC Model w/Water Spout: 753-xx-80-V6xC

BTU ratings: 65,000 (NG) / 60,000 (LP)

Finish shown: SM, Smoke

Dimensions: 32" diameter x 8½"h

Also available, not shown:

24" Marseille Fire Bowl

Model: 755-xx-11-V2xC

BTU ratings: 60,000 (NG) / 50,000 (LP) Dimensions: 24" diameter x 6½"h



□his three-sided Pedestal is made to elevate the fire bowls to add height and grandeur. Made of glass fiber reinforced concrete (GFRC) with a stainless steel "X" set into the side-recessed portions of the pedestal, this item comes in a variety of different colors. The Pedestal accepts a five-gallon Propane tank and is compatible with all Versailles and Marseille Fire Bowls.



Pedestals

Feature Highlights

- Pedestals are compatible with all Versailles and Marseille Fire Bowls (sold separately, see pages 20-23)
- Access door to accommodate a 5 gallon Propane tank (not included)
- Available in Heavy Texture Finishes (see page 43)



44" Pedestal

Model shown: 8644-CB-C Finish shown: CB, Café Blanco Dimensions: 44"h x 28"w Fire Bowl shown: 742-CB-11-V6xC

Accepts a 5 gal. Propane tank inside the unit (not included).



54" Pedestal

Model shown: 8654-SM-C Finish shown: SM. Smoke Dimensions: 54"h x 28"w Fire Bowl shown: 741-SM-11-V6xC

Accepts a 5 gal. Propane tank inside the unit (not included).



The products in the Nest collection feature brushed stainless steel nest these pieces are made from glass fiber reinforced concrete (GFRC) and come in a variety of different colors and textures. Fuel options include Natural Gas or selfcontained Propane tank.







Nest Collection

Feature Highlights

- Brushed stainless steel nest pattern
- Handcrafted from innovative Glass Fiber Reinforced Concrete (GFRC)
- Stainless steel burner
- Available for Natural Gas or Propane
- Access door to accommodate a 5 gal. Propane tank inside
- Nest Lantern available with Electronic Ignition valves and wireless remote



Nest Lantern

Model shown: 715-CB-11-V1xC

BTU ratings: 30,000 (NG) / 20,000 (LP)

Finish shown: CB. Café Blanco Dimensions: 16"w x 16"d x 66"h

with EPK Valve -01: 715-xx-11-E1xx (battery powered) with Smart Valve -05: 715-xx-11-S1xx (requires line voltage) E1 & S1 BTU ratings: 26,000 (NG) / 22,000 (LP)

Accepts a 5 gal. Propane tank inside the unit (not included).



Nest Square Firetable

Model shown: 711-SM-11-V2xC

BTU ratings: 60,000 (NG) / 50,000 (LP)

Finish shown: SM, Smoke

Dimensions: 36"w x 36"d x 24"h

Accepts a 5 gal. Propane tank inside the unit (not included).



Nest Rectangle Firetable

Model shown: 712-SM-11-V4xC

BTU ratings: 60,000 (NG) / 50,000 (LP)

Finish shown: SM, Smoke

Dimensions: 48"w x 28"d x 24"h

Accepts a 5 gal. Propane tank inside the unit (not included).

See pages 35 & 37 for available media, pages 38, 39, 40 & 42 for accessories and page 43 for finish options.



ne of our most popular pieces, the the Grecian urns of old but features bursts of fire out the top. Several of these can be displayed down a path or placed near a fireplace or other outdoor feature to add sophisticated elegance to your outdoor area. Made from glass fiber reinforced concrete (GFRC), these urns come in a variety of different colors and textures. Fuel options include Natural Gas or self-contained Propane tank (Amphora & Piage Fire Urns are made with a removable door to house a 5 gallon Propane tank).

12" Star Burner



Fire Urns

Feature Highlights

- Handcrafted from innovative Glass Fiber Reinforced Concrete (GFRC)
- 12" stainless steel burner
- Available for Natural Gas or Propane
- Removable door to house a 5 gal. Propane tank (except Etruscan Fire Urn)



Piage Fire Urn & Pedestal

Model shown: 765-SD-11-V2xC

BTU ratings: 60,000 (NG) / 50,000 (LP)

Finish shown: SD. Sedona

Dimensions: 26"w x 19"d x 58"h

Accepts a 5 gal. Propane tank inside the unit (not included).



Amphora Fire Urn

Model shown: 660-SD-11-V2xC

BTU ratings: 60,000 (NG) / 50,000 (LP)

Finish shown: SD, Sedona

Dimensions: 22" diameter x 29"h

Accepts a 5 gal. Propane tank inside the unit (not included).



Etruscan Fire Urn

Model shown: 762-BA-11-V2xC

BTU ratings: 60,000 (NG) / 50,000 (LP)

Finish shown: BA. Black Lava

Dimensions: 26½" diameter x 27"h



Crest, Wave and Eclipse Contemporary Fire Urns add warmth and modern styling to your outdoor living space. Made from glass fiber reinforced concrete (GFRC), contemporary urns come in a variety of Heavy Texture Finishes. Choose from Natural Gas or Propane.

These urns are made with a removable door inside (not included).

12" Star Burner



Contemporary Fire Urns

Feature Highlights

- Handcrafted from innovative Glass Fiber Reinforced Concrete (GFRC)
- 12" stainless steel burner
- Available for Natural Gas or Propane
- Available with access door to house a 5 gallon Propane tank inside
- Models also available without access door for a cleaner look (natural gas only)
- Available in Heavy Texture Finishes



Eclipse Fire Urn

Model shown: 520-SM-11-V2xC

BTU ratings: 60,000 (NG) / 50,000 (LP)

Finish shown: SM, Smoke

Dimensions: 23" diameter x 371/2"h



Crest Fire Urn

Model shown: 510-SM-11-V2xC

BTU ratings: 60,000 (NG) / 50,000 (LP)

Finish shown: SM, Smoke

Dimensions: 23"w x 23"d x 33"h



Wave Fire Urn

Model shown: 530-BA-11-V2xC

BTU ratings: 60,000 (NG) / 50,000 (LP)

Finish shown: BA, Black Lava

Dimensions: 20" diameter x 371/2"h



ur artistically-designed fire pits add style and design to the classic outdoor fire pit. The Chiseled Fire Pit has a rough hewn concrete exterior and smooth rim around the top. The El Dorado Fire Pit has a smooth concrete exterior and smooth rim around the top. The Contractor's Model comes as a blank slate for you to customize and design your way by adding your own stone, tile or other veneer. Made from glass fiber reinforced concrete (GFRC), these fire options include Natural Gas or Propane.



Feature Highlights

- Handcrafted from innovative Glass Fiber Reinforced Concrete (GFRC)
- 16" stainless steel burner
- New "reversible floor" design to suit your décor needs
- Optional 110V All Weather Electronic Ignition System (AWEIS) with remote
- Available for Natural Gas or Propane (Propane models, see page 42 for tank housing options)



El Dorado Fire Pit

Model shown: 681-CB-11-V6xC

BTU ratings: 65,000 (NG) / 60,000 (LP)

Finish shown: CB, Café Blanco

Dimensions: 39" diameter x 14½"h

Model w/AWEIS: 681-xx-11-F6xC BTU ratings: 140,000 (NG & LP)



Chiseled Fire Pit

Model shown: 680-SD-11-V6xC

BTU ratings: 65,000 (NG) / 60,000 (LP)

Finish shown: SD, Sedona

Dimensions: 39" diameter x 14½"h

Model w/AWEIS: 680-xx-11-F6xC BTU ratings: 140,000 (NG & LP)



Contractor's Model Fire Pit

Model shown: 685-CB-11-V6xC

BTU ratings: 65,000 (NG) / 60,000 (LP)

Finish shown: CB, Café Blanco

Dimensions: 39" diameter x 14½"h

Model w/AWEIS: 685-xx-11-F6xC

BTU ratings: 140,000 (NG & LP)

Add your own stone veneer for a custom look





Due to the manufacturing process, glass color shade and density will vary.



Gas Logs, Stones & Lava Media



Charred Oak (Vented)* Model: CHD-xx



Charred Frontier Oak (Vent-Free)* Model: CHFR-xx



Back Country Oak Model: BCO-27



Prairie Oak



Charred Branches

Model: PRO-27 Model: BDC-4



Beachwood Logs w/Stones

Model: OCBW-34



Campfyre Logs w/Wood Chips Model: OCL-34

36-pc. Wood Chunks

Model: WCD-36



10-pc. River Rock Fyre Stones

Model: STN-10



Creekstones Greige 20 lbs. (Approx. 140 pcs.)

Model: CSTN-20-G



Creekstones Cloud 20 lbs. (Approx. 140 pcs.)

Model: CSTN-20-C



Creekstones Mixed

20 lbs. (Approx. 140 pcs.)

Model: CSTN-20-CG



20-pc. Designer River Rock Fyre Stones

Model: STN-20



Creekstones Black 20 lbs. (Approx. 140 pcs.)

Model: CSTN-20-B



Volcanic Stones

Model: VS-25



Lava Coals

Model: LFC-10



Lava Granules

Model: LF-10

Protective Covers

GFRC Covers

Manufactured out of the same Glass Fiber Reinforced Concrete (GFRC), these protective covers are designed to fit over the firetable opening protecting the burner assembly against wind and rain. They also provide additional table surface when the burner is not in use.

Fabric Covers

Manufactured with a heavy duty, multi-layer PVC exterior, these covers are custom fit for selected Firetables, Fire Bowls, Fire Urns and the Nest Lantern. The black PVC material has been tested and proven for color-fastness.

Additional GFRC Covers (not pictured)

8105-xx • Contempo Round Firetable

8106-xx • Amphora Fire Urn

8107-xx • Etruscan Fire Urn

8108-xx • Piage Fire Urn

8121-xx • Nest Square Firetable

8122-xx • Voro Firetable

8123-xx • Cosmopolitan Square Dining Firetable

8125-xx • Contempo Square Firetable

GFRC Covers



Round GFRC Cover

Model: 8100-xx

Fits: • Chat Ht. Octagon Firetable

- Fiesta Firetables
- Inverted Firetables
- Amphora Firetables
- Cosmopolitan Round Firetable



Square GFRC Cover

Model: 8120-xx

Fits: • Cosmopolitan Square Firetable

- Voro Firetable
- Nest Firetable
- Contempo Square Firetable



Rectangular GFRC Cover

Model: 8110-xx

Fits: • Rectangular Firetable

- Nest Rectangular Firetable
- Cosmopolitan Rectangle Firetable
- Contempo Rectangle Firetable



Reclaimed Wood GFRC Covers

Model: Fits:

8100-FO (-SP) • Cosmo Round Firetable

8110-FO (-SP) • Cosmo Rectangle Firetable

8120-FO (-SP) • Cosmo Square Firetable

8123-FO (-SP) • Cosmo Sq. Dining Firetable

Reclaimed Wood Finishes: French Barrel Oak (FO) and Silver Pine (SP)

Fabric Protective Covers



54"/60" Round Firetable Cover

Model: 8131A

Fits: • Chat Height Octagon Firetable

- Fiesta Firetables
- Inverted Dining Firetable



36" Square Firetable Cover

Model: 8132A

Fits: • Cosmopolitan Square Firetable

- Voro Firetable
- Nest Firetable



48" Round Firetable Cover

Model: **8135A**

Fits: • Amphora Firetable

- Inverted Firetable
- Cosmopolitan Round Firetable
- 48" Fire Bowl



Rectangular Firetable Cover

Model: 8136A

Fits: • Rectangular Firetable

• Nest Rectangular Firetable

Model: 8138A

Fits: • Cosmopolitan Rectangle Firetable



60" Square Firetable Cover

Model: 8137A

Fits: • Cosmopolitan Square Dining Firetable

Additio	nal Covers not pictured
Model:	Fits:
8139A 8144A	• Contempo Rectangle Firetable
8144A	 Milan Linear Firetable
8145A	 Milan Linear Fireplace
5110-13-20	 5 gallon Propane Tank

Fabric Protective Covers



32" Fire Bowl Cover

Model: 8142A

Fits: • 32" Fire Bowl

• 32" Versailles Fire Bowl

• 32" Marseille Fire Bowl



Nest Lantern Cover

Model: 8134A

Fits: • Nest Lantern



40" Fire Bowl/Fire Pit Cover

Model: 8140A

Fits: • 36" Fire Bowl

• 40" Versailles Fire Bowl

• 40" Marseille Fire Bowl

• Chiseled Fire Pit

• El Dorado Fire Pit

• Contractor's Model Fire Pit



48" Round Firetable/Bowl Cover

Model: **8143A**

Fits: • Lotus Firetables

• Contempo Round Firetable

• 48" Versailles Fire Bowl

• 48" Marseille Fire Bowl



Fire Urn Cover

Model: **8141A**

Fits: • Amphora Fire Urn

• Etruscan Fire Urn

• Piage Fire Urn

• Eclipse Fire Urn

Wave Fire Urn

Fireplace Accessories

Complement your fireplace with optional accessories custom made for each fireplace model. From Chimney Rain Vent Caps to Mesh Screens featuring Wrought Iron Scroll accents as well as GFRC Protector Plates, each accessory is expertly crafted with the same attention to detail and care as our fireplaces.

Protector Plate

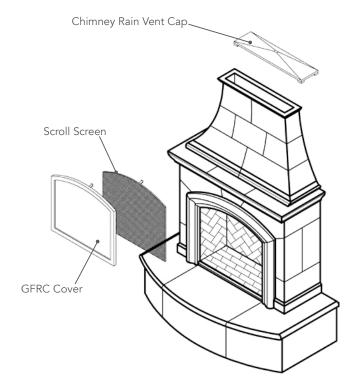


Chimney Rain Vent Cap



Scroll Screen





GFRC Protector Plates



Model shown: 8200-CB

Fits: • Phoenix

- Phoenix w/Back Venting
- Grand Phoenix
- Mariposa
- Grand Mariposa



Model shown: 8205-CB

Fits: • Petite Cordova

• Grand Petite Cordova



Model shown: 8210-CB

Fits: • Cordova

- Reduced Cordova
- Grand Cordova



Model shown: 8220-CB

Fits: • Chica

Accessories

Glass Wind Guards



Square Glass Wind Guard

Model: 8202-WG

Fits: • Cosmopolitan Square Firetable

• Voro Firetable

Nest Square Firetable

Model: **8210-WG**

Fits: • Cosmo Square Dining Firetables



Round Glass Wind Guard

Model: 8208-WG

Fits: • All Round Firetables



Rectangular Glass Wind Guard

Model: 8204-WG

Fits: • Cosmopolitan Rectangle Firetable

• Rectangular Firetable

• Nest Rectangular Firetable



Firefall Glass Wind Guard

Model: 8206-WG

Fits: • Large Firefall

• Small Firefall

Tank/End Tables



Amphora Tank/End Table

Model shown: 8500-CB Finish shown: CB, Café Blanco Dimensions: 24" dia. x 19¾"h



Contempo Tank/End Table

Model shown: 8510-SD Finish shown: SD, Sedona Dimensions: 17" dia. x 19¼"h



Rain Drum Tank/End Table

Model shown: 8199-CB Finish shown: CB, Café Blanco Dimensions: 21¾" dia. x 22¾"h



Reclaimed Wood Contempo Tank/End Table

Model shown: 8510-BA-FO (-SP)
Top shown: FO, French Barrel Oak
Dimensions: 17" dia. x 19¼"h

Note: Top also available in Silver Pine (SP) finish (model #: 8510-BA-SP); base in Black Lava (BA) finish only.



10 ft. Propane Extension Hose

Model: 5110-26

Heavy Texture Finishes

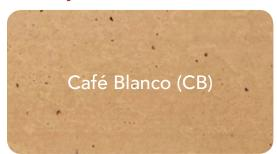








Table tops











Finishes	Optional Table Tops				
Heavy Texture	Granite Insert	French Barrel Oak	Silver Pine	Artisan Glass	Polished
•					
•					
•					
•					
•					
•					
•					
•					
•					
•					
•					
•					
•					
White					
Concrete					
Ulliy					
				_	
					1
	•			•	
_					
		•	•		
_					•
_				_	
_	•			•	_
_					•
_					
_					
_	•				
_					
_					
•					
				1	
•					
•					
•					
•					
•					
•					
•					
•					
•					
•					
•				1	
•					
•					
	Heavy Texture Heavy Texture White Concrete only Heavy Texture	Heavy Texture Insert Granite	Heavy Texture Insert Barrel Oak Granite Insert Barrel Oak French Bar	Heavy Texture Insert Insert Barrel Oak Silver Pine Granite Insert Barrel Oak Silver Barrel Oak Sil	Heavy Texture Insert Insert Barrel Oak Barrel Oak Pine Glass Artisan Glass

^{**}Artisan Glass Table Top Option is not available for Inverted Dining Firetable.

AMERICAN FYRE DESIGNS™ LIMITED WARRANTY HIGHLIGHTS

THREE (3) YEAR WARRANTY

AMERICAN FYRE DESIGNS™ EXTERIOR (GFRC) FIRE FEATURES AND ACCESSORIES ARE WARRANTED FOR THREE (3) YEARS

ONE (1) YEAR WARRANTY

ALL AMERICAN FYRE DESIGNS™ VALVES, BURNERS, ELECTRICAL COMPONENTS, AND CONTROLS (EXCLUDING BATTERIES)

ARE WARRANTED FOR **ONE (1) YEAR**

THIS WARRANTY APPLIES TO THE ORIGINAL PURCHASER WITH INVOICE OR PROOF OF PURCHASE AND TO SINGLE FAMILY RESIDENTIAL USE ONLY. FOR ADDITIONAL INFORMATION REGARDING THIS WARRANTY, OR TO PLACE A WARRANTY CLAIM CONTACT YOUR AUTHORIZED AMERICAN FYRE DESIGNS™ DEALER

Diagrams, illustrations and photographs are not to scale – consult installation instructions.

Product designs, materials, dimensions, specifications, colors and prices are subject to change or discontinuance without notice.



14724 Proctor Ave • City of Industry, CA 91746 Phone (626) 369-5085 • Fax (626) 369-5979

www.americanfyredesigns.com